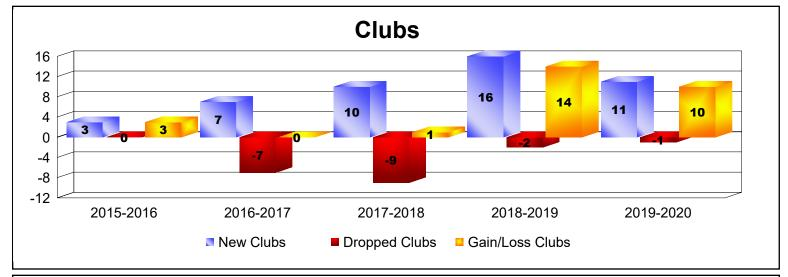
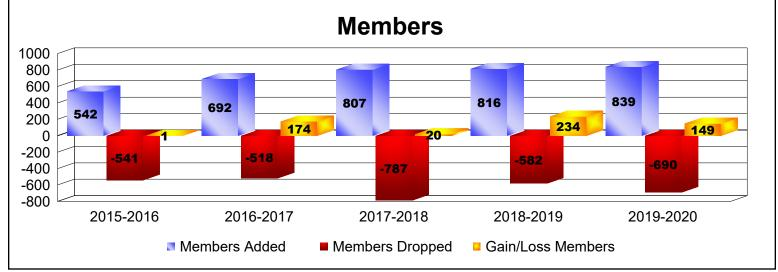
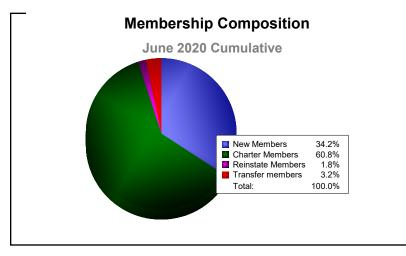
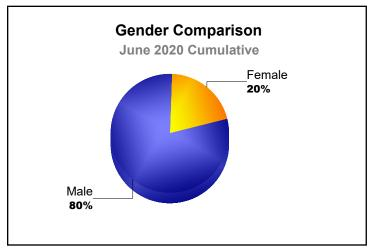
District 320 D As of June 2020 Cumulative

Year	New Clubs	Dropped Clubs	Gain/ Loss Clubs	New Members	Charter Members	Reinstate Members	Transfer Members	Total Member Added	Total Members Dropped	Gain/ Loss Members
2015-2016	3	0	3	384	108	24	26	542	-541	1
2016-2017	7	-7	0	522	161	7	2	692	-518	174
2017-2018	10	-9	1	490	244	64	9	807	-787	20
2018-2019	16	-2	14	248	484	64	20	816	-582	234
2019-2020	11	-1	10	287	510	15	27	839	-690	149
Average	9	-4	6	386	301	35	17	739	-624	116









MBR0065 Page 1 of 1 7/7/2020 3:46:30AM